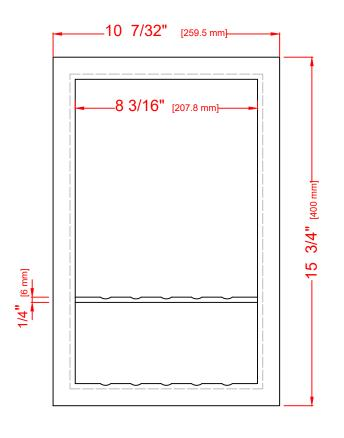
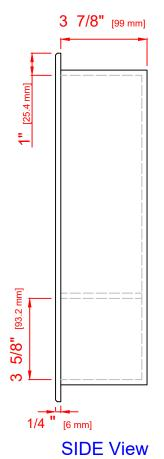
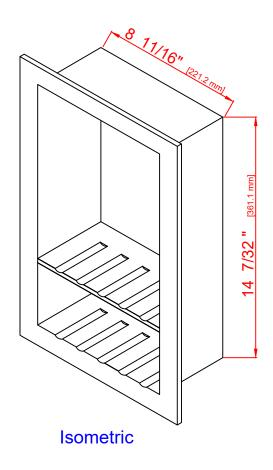
-6 1/16" [154 mm] -	3 7/8" [99 mi	Rev# Rev#	69/16" /16	10 1/2" [268 mm]	
8 1/16" [205 mm]	1/4 " [6 mm]				
FRONT View	SIDE Viev	<i>I</i>	Isometric		
Note: These s	izes have a tolerance of (+,	-) 1/16" (+,- 1.5 mm)			
		: NICHE1			
W Wilsonar	Description:	Shower accessories NICI	HE 1		
— ** 11301141		Weight:	3.295 lb	Scale:	None
Costumer Approval: Date:	Drawn By:	Alfonso Romero		Revised By:	
Parth: @Engineering\	Approved:	Richard Conde		Date Revised:	05/17/2024

Rev#





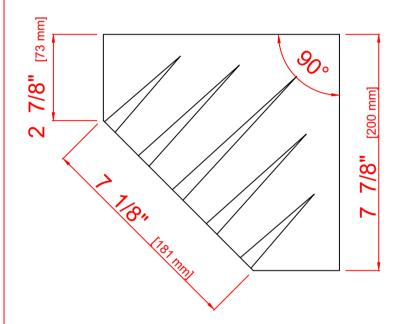



FRONT View

Note: These sizes have a tolerance of (+, -) 1/16" (+,- 1.5 mm)

W Wilsonart®		3	Part Number:						
			Description:	Shower accessories NICHE 2					
			Date Drawn:		Weight:	5.555 lb		Scale:	None
Costumer Approval: Date:		Drawn By:	Alfonso Romero			Revised	l By:		
Parth:	@Engineering\		Approved:	Richard Conde			Date Re	vised:	05/17/2024

REV#





Note: These sizes have a tolerance of (+, -) 1/16" (+,- 1.5 mm)

	NY 1 A / " I 8	Part Number	CORSHELF1				
	Wilsonart	Description:	CORNER SHELF				
- Willouidi t		Date Drawn:	1.653 lb		Scale:	None	
Costumer Approval: Date:		Drawn By:	Alfonso Romero Revise		d By:		
Parth: @	Engineering\	Approved:	Richard Conde	Date R	evised:	05/17/2024	